# CZ-200P PG500 PCT-300



Resin pressure sensor : CZ-200P





Output converter : PCT-300



# General Description

RKC's resin pressure measuring system is suitable for monitoring and control of resin pressure for extruders. The combination of resin pressure sensor (CZ-200P), the resin pressure indicator (PG500), the output converter (PCT-300) to the improvement of productivity and quality of products. The CZ-200P has new features such as built-in thermocouple while retaining high reliability of CZ-100P. The features of CZ-200P includes a wide selection of screw type, UNF, PF and M14/16 type screws, Low pressure type (0 to 0.5MPa, 0 to 1MPa), built-in thermocouple. A push-rod method is used in CZ-200P. There is no risk of mercury contamination in case of accident, so CZ-200P suits food processing application.

# **Features**

# Resin Pressure Sensor CZ-200P

- $_{car}$  The total loop accuracy of 0.5%
- (combination with RKC converter PCT-300)
- $rac{}{\sim}$  High reliability and stability
- ☆ Wide selection of the range from 1MPa to 150MPa
- ☆ Various screw types, UNF, PF and M14/16
- ☆ Optional built-in thermocouple



# Output Converter PCT-300

- ☆Signal converter for CZ-200P ☆Up to four analog outputs
- $\therefore$  Linearization function

# Supports high temperatures (SPRON Diaphragm Type)

A SPRON diaphragm with a maximum operating temperature of 550°C and excellent corrosion resistance on the level of Hastelloy C has been added to our lineup. Suitable for pressure measurement of high-function resins (high-temperature melted resins) such as polymer resins.

\* 450°C when using a J-type thermocouple temperature sensor.

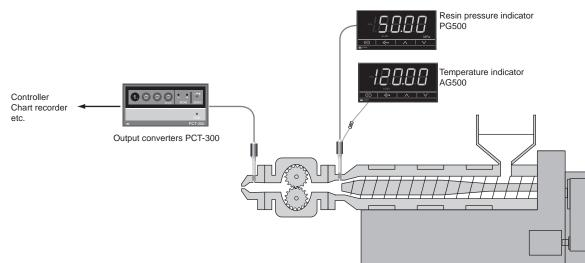


**Resin Pressure Indicator PG500** 

☆Easy-to-read large LED

3 100msec sampling cycle time

Optional communication (RS422A/RS-485), retransmission output, up to two alarms



# Specifications

# Resin Pressure Sensor CZ-200P

Construction	
4 sides adhered strai	n gauge type wheatstone bridge
Rated Pressure General specification High pressure type : Low pressure type :	: 0 to 10, 0 to 20, 0 to 35, 0 to 50, 0 to 70 MPa 0 to 100 MPa 0 to 150 MPa (CZ-200P-H type only) 0 to 1, 0 to 5 MPa (CZ-200P-L type only)
Rated Output :	1.0 to 1.8mV/V [ At 150°C of diaphragm temperature] *1 • SPRON type (Code : PN) : At 250°C
Bridge Impressed Voltage	e : 10V DC (at PCT-300, CT-300) 7.7V DC (at PG500, REX-PG410)
Accuracy :	SUS630 type (At 150°C of diaphragm temperature) Within ±1% of full scale Within ±2% of full scale (Over 70 MPa ) SPRON type Less than 70MPa : Within ±1% of full scale More than 480°C of 10,20,70MPa Within ±2% of full scale More than 100MPa : Within ±2% of full scale More than 480°C of 100MPa : Within ±4% of full scale HASTELLOY C type : Contact to RKC
Linearity :	SUS630 type (At 150°C of diaphragm temperature) Within ±1% of full scale Within ±2% of full scale (Over 70 MPa ) SPRON type Less than 70MPa : Within ±1% of full scale More than 480°C of 10.20,70MPa : Within ±2% of full scale More than 100MPa : Within ±2% of full scale More than 480°C of 100MPa : Within ±4% of full scale HASTELLOY C type : Contact to RKC
Hysteresis :	SUS630 type Within ±0.5% of full scale Within ±1% of full scale (Over 50 MPa ) Within ±2% of full scale (Over 70 MPa ) Within ±0.2% of full scale (1MPa type) SPRON type Less than 70MPa : Within ±1% of full scale More than 480°C of 10,20,70MPa : Within ±2% of full scale More than 100MPa : Within ±2% of full scale More than 480°C of 100MPa : Within ±4% of full scale HASTELLOY C type : Contact to RKC
Reproducibility :	Within ±0.2% of span • More than 480°C of 10,20MPa :Within ±2% of full scale
Zero Balance :	±0.6mV/V (Within ±40% of span)
Bridge Resistance :	$350\Omega\pm5\Omega$ (Input resistance) $350\Omega\pm5\Omega$ (Output resistance) *2
Allowable Maximum T	emperature of the Diaphragm : 400°C (SPRON type : 550°C)
Allowable Maximum T	iemperature of the Strain Gauge : 200°C *3
Zero Point Temperatu	re Effect (To the temperature of the diaphragm) SUS630 type : ±0.2%/10°C
	±0.3%/10°C (10MPa, 150MPa) SPRON type : 0.1±0.2%/10°C HASTELLOY C type : Contact to RKC
Output Temperature E	iffect Output temperature effect is an equal value as zero point. • SPRON type : 0.15±0.2%/10°C
Effect of Wind (Withou	It lead pipe cover) Within ±1% of full scale (at wind of 4m/sec)
Allowable Overload :	Within 120% of rated pressure Within 500% of rated pressure (1MPa type) Within 1000% of rated pressure (0.5MPa type)
Marginal Overload :	Within 150% of rated pressure Within 1000% of rated pressure (1MPa type)
Lead Pipe Cover mate	rial: SUS630
Recommended Tighte	Fixed nut type: 30 N•m (300 kgf•cm)
Output effect of tighte	Loose nut type: 60 N•m (600 kg•cm) ning torque :
easpar on our or agine	<ul> <li>Within ±0.2% of full scale (at recommended tightening torque)</li> <li>M14, PF1/4, 1/2-UNF screw type : ±1%</li> </ul>
This type is interchange *3 When the temperature a the temperature at the assured. Therefore, cov the above temperature	or becomes a specific value within the range of 1.0 to 1.8 n per resistance, the $374\Omega\pm10\Omega$ type is also available. The bottom of outer tube (nut side) is more than $180^{\circ}$ C, strain gauge exceed 200°C. The heat source with a heat insulating material so that does not exceed 200°C.

The temperature at the strain gauge can be expected not to rise when: • the long type of sensor is used or • the sensor is installed a slant or transversely. If any of the above measures can be taken, take it.

<Temperature Sensor Function> Sensor type : Thermocouple : K or J ( Ungrounded junction, Class2) Maximum Temperature : 550°C (Thermocouple K), 450°C (Thermocouple J) Response time : Approx. 90 sec (room temperature to 100°C, 98 % response) Cable length : 100mm (Standard, Maximum length 1 m ) Maximum Temperature . Response time : Cable length : Temperature detection position : Internally 2mm from a diaphragm

# Output Converter PCT-300

### Input

RKC's resin pressure sensor CZ-200P (CZ-100P)

Gain Setting Setting range : 10.00 to 19.99 mV/V Setting accuracy : Within ±0.2% of full scale Output Number of points : Up to 4 points (standard : 2 points) **Output Signal** 0 to 10V DC (Load resistance : More than  $2k\Omega$ ) No.1 output : No.2 output : 0 to 10mV DC (Load resistance : More than  $10k\Omega$ ) No.3 output : 1 to 5V DC (Load resistance : More than  $1k\Omega$ ) 4 to 20mA DC (Load resistance : Less than  $600\Omega$ ) No.4 output : < General Specifications > Supply Voltage 90 to 264V AC (Including supply voltage variation) [Rating : 100 to 240V AC] (50/60Hz common use) **Power Consumption** Less than 12.5VA **Operating Environments** 0 to 50°C [32 to 122°F], 45 to 85% RH Net Weight Approx. 290g External Dimensions (W x H x D) 96 x 48 x 100mm

# Specifications

# Resin Pressure Indicator PG500

- Input Strain gauge type pressure sensor a) Pressure sensor gain setting range : 0.500 to 1.999mV/V -6.0mV to 15.9mV (Including zero point adjustment range) b) Pressure sensor gain setting range : 1.000 to 1.999mV/V -9.8mV to 25.9mV (Including zero point adjustment range) c) Pressure sensor gain setting range : 2.000 to 2.999mV/V -12.3mV to 32.6mV (Including zero point adjustment range) d) Pressure sensor gain setting range : 3.000 to 4.000mV/V -16.1mV to 42.5mV (Including zero point adjustment range)

Gain Setting a) Gain setting decimal point position: Three decimal place, Four decimal place b) Setting range: 0.500 to 4.000mV/V (Three decimal place) 0.5000 to 1.9999mV/V Four decimal place)

Shunt resistance output value 40.0 to 100.0% (Functions when a resistance for sensitivity adjustment built-in pressure sensor is used)

Input impedance :	More than $1M\Omega$
Input break action :	Up-scale/Down-scale (Selectable)
Sensor power supply :	7.7V DC±3% (Within 30mA DC)

Sampling Time : 0.1 sec.

- Input adjustment a) Zero point adjustment 1.Manual setting : -Input span to +Input span 2.Auto-zero function : -5.0 to +5.0mV (Input conversion)

  - 2.Auto-zero function : -5.0 to +5.0mV (Input conversion)
    b) Ratio setting
    1. Manual setting (Gain adjustment setting) : 0.500 to 1.500
    2. Automatic calibration function
    Auto calibration is used to automatically set the PV ratio so that the measured value (PV) will be the pressure of the shunt resistance output value. (Functions when a resistance for sensitivity adjustment built-in pressure sensor is used)
    2. Linearize : c) Linearize :
  - c) Linearize : Use to correct the non-linear nature of pressure sensor CZ-100P/CZ-200P.
    e) Select the linearizing type symbol engraved on the rated nameplate attached to the CZ-100P or CZ-200P housing.
    d) Digital filter : 0.0 to 100.0 sec (OFF when 0 is set.)
- Input Accuracy : ± (0.1% of full scale + 1 digit)

Influence of ambient temperature a) Input : ±0.006% of Input span/°C b) Sensor power supply : ±0.013% of Output span/°C4

Display :

5-digits (The most significant digit : -1 or 1)

### < Standard function >

Contact Input

Number of input :

3 points, Non-voltage contact input (OPEN : 500k $\Omega$  or more, CLOSE : 10 $\Omega$  or less) D11 : Auto-zero D12: Hold reset, D13 : Alarm interlock reset

### Function : Hold Function

Peak hold : Holds maximum pressure value
 Bottom hold : Holds minimum pressure value
 The held values can be reset manually, by external contact signal
 or by communication after the confirmation by the operator.
 Data is not backed up when the instrument power supply is off.

### < Optional function >

Analog Output Number of point : Output signal : Output accuracy : Output resolution :	1 point (PV value) a) 0 to 1V DC, 0 to 5V DC, 1 to 5V DC, 0 to 10V DC Load resistance : More than $1k\Omega$ Output impedance : Less than $0.1\Omega$ b) 0 to 10mV DC, 0 to 100mV DC Load resistance : More than $20k\Omega$ ) Output impedance : Less than $10\Omega$ c) 4 to 20mA DC, 0 to 20mA DC Load resistance : Less than $600\Omega$ Output impedance : More than $1M\Omega$ $\pm 0.1\%$ of span More than 12 bits
Alarm Output Number of points : Alarm action : Output : Other functions :	Up to 4 points High or low alarm (Available for hold function) Relay output, Form A contact, 250V AC 0.5A (resistive load) a) Energized/de-energized action is configurable. b) Delay timer : 0.0 to 600.0 sec) c) Interlock (latch) function is configurable.
Digital Communications Communication method :	RS-422A (4-wire), RS-485 (2-wire) a) ANSI X3.28 sub-category 2.5A4 (RKC standard) b) MODBUS-RTU
Communication speed : Bit format :	• Selectable 1200, 2400, 4800, 9600, 19200 BPS Start bit : 1 Data bit : 7 or 8 • MODBUS 8 bits only Parity bit : Without, Odd or Even
Maximum connection :	Stop bit : 1 or 2 31 units

### < General Specifications >

Waterproof/Dustproof NEMA4X, IP66 • Waterproof/Dustproof protection only effective from the front in panel mounted installation.

- Supply Voltage a) 90 to 264V AC (Including supply voltage variation) [Rating : 100 to 240V AC] (50/60Hz common use) b) 21.6 to 26.4V AC (Including supply voltage variation) [Rating : 24V AC] (50/60Hz common use) c) 21.6 to 26.4V DC (Ripple rate 10% p-p or less) [Rating : 24V DC]

Power Consumption Less than 10VA (100 to 240V AC) Less than 7.0VA (24V AC) Less than 210mA (24V DC)

### Rush Current

Less than 12A

- Memory Backup Backed up by non-volatile memory (FRAM) Data retaining period : Approx. 10 years Number of writing : Approx. 10,000,000,000 times. (Depending on storage and operating conditions.)

Insulation resistance More than  $20M\Omega$  (500V DC) between measured terminals and ground More than  $20M\Omega$  (500V DC) between power terminals and ground

**Dielectric voltage** 1500V AC for one minute between measured terminals and ground 1500V AC for one minute between power terminals and ground

Operating Environments -10 to +50°C [14 to 122°F], 5 to 95% RH (Non condensing)

# Net Weight Approx. 200g

External Dimensions (W x H x D)

96 x 48 x 60mm

Intrinsic Safety

## Intrinsically Safe Explosionproof Construction Resin Pressure Meter (For Indoor, outdoor)

The qualification No. of the intrinsically safe explosionproof construction resin pressure meter obtained from the ministry of Labor, Japan, is T55821 (For indoor use) T56658 (For outdoor use). The explosion class and ignition group of the objective gases and steam are i2G3. The qualified consists of the pressure sensor CZ-200P and safety barrier (RZB-001), but the output converter is not subject to qualification testing as a general sending/receiving instrument. For indoor use, the standard connector or the waterproof connector can be selected. For outdoor use, the waterproof connector must be used.

# Resin Pressure Sensor CZ-200P

### Construction 4 sides adhered

	a gauge type wheatstone bridge			
Rated Pressure General specification:	0 to 10, 0 to 20, 0 to 35, 0 to 50, 0 to 70 MPa			
High pressure type : Low pressure type : <b>Rated Output</b> :	0 to 100 MPa 0 to 150 MPa (CZ-200P-H type only) 0 to 1, 0 to 5 MPa (CZ-200P-L type only) 1.0 to 1.8mv/V [At 150°C of diaphragm temperature] *1			
Bridge Impressed Voltage	• SPRON type (Code : PN) : At 250°C : 10V DC (at PCT-300, CT-300) 7.7V DC (at PG500, REX-PG410)			
Acouroou:	7.7V DC (at PG500, REX-PG410)			
Accuracy :	SUS630 type (At 150°C of diaphragm temperature) Within ±1% of full scale			
	Within ±2% of full scale (Over 70 MPa ) SPRON type Less than 70MPa _: Within ±1% of full scale			
	Less than 70MPa :Within ±1% of full scale More than 480°C of 10,20,70MPa			
	: Within ±2% of full scale More than 100MPa : Within ±2% of full scale			
	More than 480°C of 100MPa : Within ±4% of full scale			
Linoarity	HASTELLOY C type : Contact to RKC SUS630 type (At 150°C of diaphragm temperature)			
Linearity :	Within ±1% of full scale			
	Within ±2% of full scale (Over 70 MPa ) SPRON type			
	Less than 70MPa : Within ±1% of full scale More than 480°C of 10,20,70MPa			
	: Within ±2% of full scale More than 100MPa : Within ±2% of full scale			
	More than 480°C of 100MPa : Within ±4% of full scale			
Hysteresis :	HASTELLOY C type : Contact to RKC			
Trysteresis .	SUS630 type Within ±0.5% of full scale			
	Within ±1% of full scale (Over 50 MPa ) Within ±2% of full scale (Over 70 MPa )			
	Within ±0.2% of full scale (1MPa type) SPRON type			
	Less than 70MPa : Within ±1% of full scale More than 480°C of 10,20,70MPa			
	: Withín ±2% of full scale More than 100MPa : Within ±2% of full scale			
	More than 480°C of 100MPa : Within ±4% of full scale			
Reproducibility :	HASTELLOY C type : Contact to RKC			
	Within ±0.2% of span • More than 480°C of 10,20MPa :Within ±2% of full scale 0 6 cm/V( Within ± 40% of span)			
Zero Balance : Bridge Resistance :	±0.6mV/V (Within ±40% of span) 350Ω±5Ω (Input resistance)			
Allowable Maximum Te	350Ω±5Ω (Output resistance) *2 mperature of the Diaphragm :			
Allowable Maximum Te	mperature of the Diaphragm : 400°C (SPRON type : 550°C) mperature of the Strain Gauge : 200°C *3			
Zero Point Temperature	Effect (To the temperature of the diaphragm) SUS630 type: ±0.2%/10°C ±0.3%/10°C (10MPa, 150MPa) SPRON type: 0.1±0.2%/10°C			
	±0.3%/10°C (10MPa, 150MPa) SPRON type : 0.1±0.2%/10°C			
Output Temperature Ef	HASTELLOF C type : Contact to KKC			
	Output temperature effect is an equal value as zero point. • SPRON type : 0.15±0.2%/10°C			
Effect of Wind (Without	t <b>lead pipe cover)</b> Within ±1% of full scale (at wind of 4m/sec)			
Allowable Overload :	Within 120% of rated pressure			
Marginal Overland	Within 500% of rated pressure (1MPa type) Within 1000% of rated pressure (0.5MPa type) Within 150% of rated pressure			
Marginal Overload :	Within 150% of rated pressure Within 1000% of rated pressure (1MPa type)			
Lead Pipe Cover mater Recommended Tighter	niba Toraue :			
	Fixed nut type: 30 N•m (300 kgf•cm) Loose nut type: 60 N•m (600 kg•cm)			
Output effect of tighter	Within ±0.2% of full scale (at recommended tightening torque)			
*1 The output of each conce	<ul> <li>M14, PF1/4, 1/2-UNF screw type : ±1%</li> </ul>			
*2 As the input side of bridge	or becomes a specific value within the range of 1.0 to 1.8 mV/V. e resistance, the 3740±100 type is also available.			
*3 When the temperature at	able with the $350\Omega \pm 5\Omega$ type. the bottom of outer tube (nut side) is more than 180°C,			
the temperature at the st	rain gauge exceed 200°C. strain gauge exceed 200°C, the performance cannot be			
assured. Therefore, cove the above temperature d	er the heat source with a heat insulating material so that			
The temperature at the s	train gauge can be expected not to rise when:			
<ul> <li>the long type of sensor is used or</li> <li>the sensor is installed a slant or transversely.</li> <li>If any of the above measures can be taken, take it.</li> </ul>				
	,			
<temperature f<="" sensor="" th=""><th>Function&gt;</th></temperature>	Function>			

### <Temperature Sensor Function>

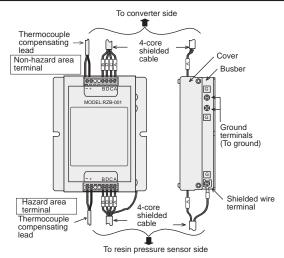
Sensor type :	Thermocouple : K or J (Ungrounded junction, Class2)
Maximum Temperature :	550°C (Thermocouple K), 450°C(Thermocouple J)
Response time :	Approx. 90 sec (room temperature to 100°C, 98 % response)
Cable length :	100mm (Standard, Maximum length 1 m)
Temperature detection	position :

### Internally 2mm from a diaphragm

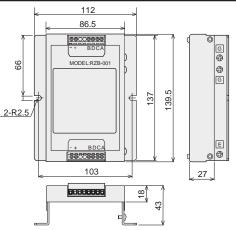
# Safety Barrier Specifications

Explosionproof construction Use rated	: Intrinsically safe explosionproof construction (i2G3) : Power supply circuit 9V 50mA, Signal circuit 6V 50mA, Thermocouple circuit 6V 50mA
Rating for maintaining safety	/: 250V AC,50/60Hz,250V DC
Allowable inductance	: Wiring between the resin pressure sensor and safety barrier : 0.6 mH or less
Allowable capacitance	: Wiring between the resin pressure sensor and safety barrier : 0.1µF or less
Ambient temperature	: -10 to +40°C (14 to 104°F)
Ambient humidity	: 45 to 85% RH (Non condensing)
Cover	: Iron (Coating)
Busbar Ground requirement	: Brass (Nickel plating)
Ground requirement	: Ground this safety barrier so that its grounding resistance will be less than the grounding reference resistance value of shunt diode type safety barriers (e.g. less than $1\Omega$ ) conforming to each national
Weight	standard. (Requirements) : Approx. 850g

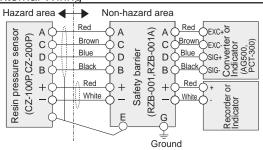
### Terminal Configuration



### **External Dimensions**



### External Wiring



CZ200\_04E

Unit:mm

# Model and Suffix Code

# CZ-200P

Specifications	Model and Suffix Code
Model	CZ-200P – 🗆 🗆 – 🗆 🗆 – 🗆 🗆 –
Screw type	Fixed nut typePF3/8Tip diameter : 10mmHLoose nut typePF3/4Tip diameter : 18mmLFixed nut type1/2-20UNFTip diameter : 7.8mmUFixed nut typePF1/2Tip diameter : 10mmJFixed nut typePF1/4Tip diameter : 7.8mmVFixed nut typePF1/4Tip diameter : 10mmVFixed nut typeM14X1.5Tip diameter : 10mmV
Load-pipe length	Under nut : L=120mm Under nut : L=150mm Under nut : L=180mm Under nut : L=210mm Under
Diaphragm material	SUS630 (Standard)SHastelloy CHSPRONP
Diaphragm surface treatment	Standard Ceramic kanigen plating • Not available for SPRON type
Intrinsically safe	Non-intrinsic safety (Standard)     N       Intrinsic safety (For indoor use)     G       Intrinsic safety (For outdoor use)     H
Pressure range	See Pressure Range Code Table
*1 function	Not supplied       N         For PG500/REX-PG410 (Available for PG410 with S/N 98A       0         For PCT-300       -0         L (PCT-300 should have linearization function)       T
Lead-pipe cover	Not supplied     • Not available for SPRON and fixed nut type     *3     N       With lead-pipe cover     C
Cable connection connector	Standard connector type       • Not available for SPRON type         Waterproof, connector type, equivalent to IP67 (Not available for built-in sensor type or SPRON type)       P         waterproof, direct connection type, equivalent to IP67 (Not available for built-in sensor type)       *4
Temperature sensor	Not supplied       N         K type thermocouple (Not available for waterproof connector)       K         J type thermocouple (Not available for waterproof connector)       J
Thermocouple lead length *2	Standard 100mm (Possible to specify by each 100mm. Maximum 1m.)

\*1 : Linearization function is not available for pressure range of 0 - 70MPa or more.

\*12 Enteralization function is not available for passile range of 6 rown a finite.
Linearization function is not available for hastelloy C diaphragm.
\*2 : The model code after "\* " is not necessary if there is no option specified after " \* ".:
\*3 : For a fixed nut type with a SPRON diaphragm, the lead-pipe cover is always included.
\*4 :The cable length on the SUS630 (standard) with a Hastelloy C diaphragm is 3 m. Please specify whether or not a flexible cover tube is to be included.

### Pressure Range Code Table \* ( ): Range code

Specifications	Range
Fixed nut type	0 to 10MPa (010P), 0 to 20MPa (020P), 0 to 35MPa (035P), 0 to 50MPa (050P), 0 to 70MPa (070P), 0 to 100MPa (100P), 0 to 150MPa (150P)*1
Loose nut type *2	0 to 1MPa (001P), 0 to 2MPa (002P), 0 to 3MPa(003P), 0 to 5MPa (005P), 0 to 10MPa (010P), 0 to 20MPa (020P), 0 to 35MPa (030P), 0 to 50MPa (050P),
Loose nut type	0 to 70MPa (070P), 0 to 100MPa (100P)

\*1 For pressure range of 0 - 150MPa, only the SUS630 diaphragm is available.
\*2 For pressure range of 0 - 0.5MPa with loose nut and the range of 0 - 5Mpa with fixed nut, contact RKC agent. (Rated output : 0.5 to 0.9mV/V, Special amplifier type) Minimum range of HASTELLOY C and SPRON diaphragm are 10MPa.

### **Cable for Thermocouple**

	Model Code		
Compensation wire (Stainless steel shielded cable)	CZ-200P		W-BL-K2EXA-TMA-Y3-5000 W-BL-J2EXA-TMA-Y3-5000
Cable for Pressure			

Cable for ressure For cables with specifications other than those below, please Please contact RKC agent.					
	CZ-200P ↔	PG500 (Length : 5m) : Y-shaped terminal lugs (M3)	Heat-resistant glass coated cable	W-AB-NG -PA-5000	
Standard Type	CZ-200F \	PCT-300 (Length : 5m) : Y-shaped terminal lugs (M3)	Silicon coated cable	W-AB-NS -PA-5000	
	07.0000 4		Heat-resistant glass coated cable	W-AB-NG -PP-5000	
	CZ-200P		Silicon coated cable	W-AB-NS -PP-5000	

The letter in the indicates the cable coating type. Select from the three types below.

G: Heat-resistant glass coated cable, V: Vinyl coated cable, S :Silicon coated cable

## Safety Barrier

Specification	Model Code	Specification		Model Code
Intrinsic Safety (For indoor)	RZB-001A1		Intrinsically safe circuit side (Hazard area)	
Intrinsic Safety (Built-in thermocouple circuit, For indoor)	RZB-001N1	O and a sting a ship	CZ-200P	W-AB-YG-PB-5000
Intrinsic Safety (For outdoor)	RZB-001A2	Connection cable	Non-intrinsically safe circuit side (Non hazard area)	W-AB-NV-BA-1000
Intrinsic Safety (Built-in thermocouple circuit, For outdoor)	RZB-001N2		RZB-001 ← AG500 (1m) or PCT-300(1m)	W-AB-NV-BA-1000

This product has passed the qualification test of intrinsically safe explosion proof when combined with our resin pressure sensor (CZ-100P/CZ-200P). Always combine and use this product with our resin pressure sensor.

# Resin Pressure Measuring System CZ-200P

# Model and Suffix Code

# PG500

				Analas Outsut Cissal Cada Tabla
No.	Specifications	Model and Suffix Code	Hardware coding only Quick start code           1         2         3         4         5         6         7         8         9         10	Analog Output Signal Code Table
	opeointeatorio	PG500		2 0 - 100mV DC 8 4 - 20mA DC
1	Input type	Standard type Intrinsic safety type Standard type (Loose Nut : 0.0 to 0.5MPa,Fixed Nut : 0 to 5MPa) Intrinsic safety type (Loose Nut : 0.0 to 0.5MPa,Fixed Nut : 0 to 5MPa) For 3.33mV/V output type	К ПОЛЯ	3 0 - 1V DC 4 0 - 5V DC 5 0 - 10V DC 6 1 - 5V DC
2	Power supply	100 to 240V AC 24V AC/DC	4 3	Alarm Code Table
3	Alarm	Not supplied Number of alarm output (Specify 1 to 4)		N No alarm H Process High
4	Analog output	Not supplied See Analog Output Signal Code Table, Code : 1 to 8)		J         Process Low           K         Process High with Alarm Hold
5	Communication	Not supplied RS-422A RS-485	N 4 5	L Process Low with Alarm Hold
6	Initial setting	No quick start code (Default setting) Specify quick start code	N 1	
$\bigcirc$	Alarm 1	See Alarm Code Table		
8	Alarm 2	See Alarm Code Table		
9	Alarm 3	See Alarm Code Table		
10	Alarm 4	See Alarm Code Table		

• Terminal cover (Sold separately)

Model Code : KFB400-58

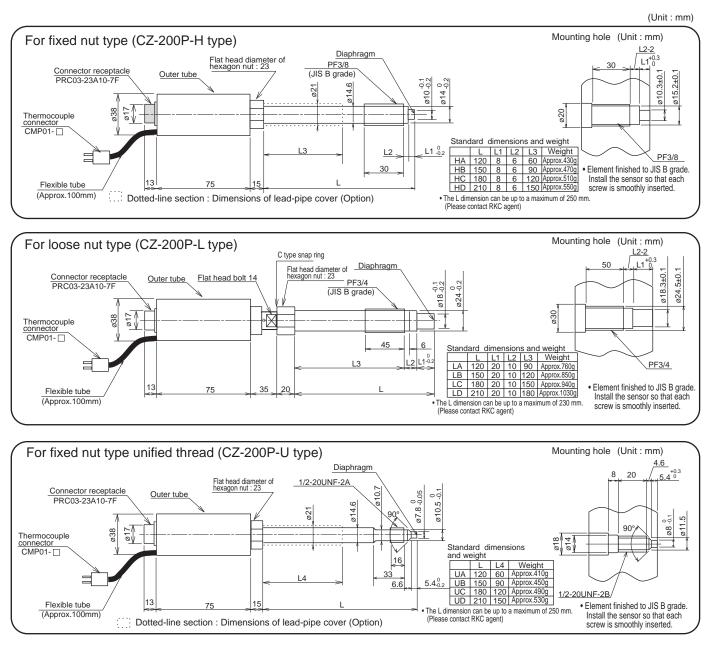
## PCT-300

Specifications	Model and Suffix Code	
Model	PCT-300	N — 🗆 🛛
Туре	Standard type	N
Number of output	2 outputs (0 to 10V DC, 0 to 100mV DC) 3 outputs (0 to 10V DC, 0 to 100mV DC, 1 to 5V DC) 4 outputs (0 to 10V DC, 0 to 100mV DC, 1 to 5V DC, 4 to 20mA DC)	2 3 4
Option	Not supplied Gain change switch ( x1 or x2) Linearization function	N G L

## Supply Voltage

100 - 240V AC

# **External Dimensions and Rear Terminals**



• When the diaphragm material is SPRON, the cable type is direct connection.

C<u>ap</u> Jack Flat head holt 22 PRC03-32A10-7F Flexible ø38 Outer tube jacked cable ainless ø12.5) Heat shrinkage 30 tube 75 Ξ Thermocouple CMP01-Elexible tube (Approx.100mm) 500 (Standard)

 In the case of a loose nut type or fixed nut type unified screws, the outer tube and cable are as shown at left.

• Mounting hole dimensions are the same as on the standard product.

• Unit dimensions are the same as the dimensions of the standard product; however, the lead unit (L) dimension 120 mm (HA, LA, UA) is not possible.

• The fixed-nut type is only available with a lead-pipe cover.

\*1 With thermocouple connector : ø20 Without thermocouple connector : ø26

\*2 With thermocouple connector : 12 Without thermocouple connector : 15

Reference : Screw dimension tolerances

\* 1000,3000 is available

Class Screw type	PF1/4,PF3/8	PF1/2,PF3/4	M14 x 1.5, M16 x 1.5	1/2-20UNF
JIS B grade (Class 2, 2B) Inner diameter tolerances of female screw	0 to +0.445	0 to +0.541	0 to +0.300	0 to +0.278
JIS B grade (Class 2, 2B) Effective diameter tolerances of female screw	0 to +0.250	0 to +0.284	0 to +0.150	0 to +0.141

# Resin Pressure Measuring System CZ-200P

